BULLS

BEARS

WHAT'S FALLING

Daily Derivatives & Market Report

Jan 13, 2022

### **MARKET COMMENTARY**



Indian equity benchmarks end on higher note on Thursday. Markets made a cautious start of the trading session, amid weak macroeconomic data. With the waning low base effect, India's industrial production growth remained subdued for the third straight month and expanded by 1.4 per cent in November. The IIP had contracted by 1.6 per cent in November 2020. Besides, with rising prices of essential kitchen items, the India's retail inflation jumped to a six-month high of 5.59 per cent in December 2021, close to the Reserve Bank of India's (RBI's) upper tolerance limit of 6 per cent.

Key indices remained volatile during the trading session, after a private report revised downwards its India's growth forecast for the current financial year to 9.1 per cent from 9.5 per cent earlier, citing the massive surge in Omicron infections and the resultant impact on overall economic activities in the March quarter. But, markets managed to end in green terrain, as the World Bank said Narendra Modi government's Production-Linked Incentive (PLI) Scheme will likely help India's economy grow at 8.7% in the next financial year 2022-23, beating emerging market peers including China.

Traders got support, as Commerce and Industry Minister Piyush Goyal said startups of the country will help India transition from an assembly economy to a knowledge-based economy. He said that Indian startups are the agents of change as well as the pillars for making India aatma nirbhar (self reliant). Adding more relief, a private report stated that digital platforms help unlock up to 30 per cent more value for microentrepreneurs who are associated with them by helping overcome challenges like market access and credit.

On the global front, European markets were trading lower weighed down by defensive and travel stocks, on a continuing surge in COVID-19 cases globally due to the Omicron variant and as worries persisted about a tighter monetary policy environment. Asian markets settled mostly higher, even after China's bank lending declined more than expected in December, data from the People's Bank of China showed on Wednesday. In December, banks extended CNY 1.13 trillion in new loans compared to CNY 1.27 trillion lending in November.

COMPILED & PREPARED BY SHAH INVESTOR'S HOME LTD | ALL RIGHTS RESERVED

# MARKET SELFIE



#### **MARKET SUMMARY**

Domestic Indices	Close	Points	% Change
SENSEX	61235.30	85.26	0.14
NIFTY	18257.80	45.45	0.25
MIDCAP	26027.21	97.85	0.38
SMLCAP	30797.65	151.41	0.49
BSEFMC	14016.35	37.16	0.27
AUTO	26387.27	15.70	0.06
POWER	3829.65	57.39	1.52
REALTY	3997.30	-28.80	-0.72
BSE IT	38080.81	96.36	0.25
BANKEX	43923.87	-297.96	-0.67
OIL GAS	18899.93	156.10	0.83
METAL	20410.90	758.05	3.86
INDIA VIX	16.70	-0.48	-2.81

## **ADVANCE - DECLINE**

Index	Advance	Decline	Unchanged
NSE	1119	989	59
BSE	1708	1715	76

### MARKET TURNOVER (₹ in Crs)

Segment	Current	Previous	Net %
BSE CASH	5198	5551	(6)
NSE CASH	66842	63883	5
NSE F&O	15264361	7279125	110

### **KEY INDICES RATIOS**

INDEX	P/E	P/B	Dividend Yield
NIFTY	25.37	4.60	1.13
SENSEX	29.14	3.79	0.88

# KEY NUMBERS TRACKER



## FII - DII ACTIVITY IN CASH SEGMENT (₹ in Crs)

FII-DII*	Buy	Sell	Net
DII	7051	5986	1065
FII	7418	8809	(1391)

Note: FPI & DII Figures are provisional

## FII ACTIVITY IN DERIVATIVES SEGMENT (₹ in Crs)

FII	Buy	Sell	Net
Index Futures	4412.77	2940.19	1473
Index Options	1071558.19	1066652.21	4906
Stock Futures	14449.36	14984.70	(535)
Stock Options	17505.17	17873.48	(368)

#### **PUT-CALL RATIO**

Index	Current	Previous
NIFTY	1.35	1.45
BANK NIFTY	0.81	0.99

#### **DOLLAR INDEX**

Dollar Index	Current	Previous	% Change
DXY	94.86	94.92	-0.06

### **10-YEARS G-SEC YIELD**

Country	Current	Previous	% Change
INDIA	6.565	6.593	-0.42
USA	1.752	1.725	1.55

## KEY COMMODITIES TRACKER (in \$)

Commodity	Current	Change Points	% Change
Gold	1812.94	-12.34	-0.67
Silver	23.01	-0.11	-0.48
Crude-Oil	82.09	-0.55	-0.61
Brent-Crude	84.24	-0.43	-0.51

## CURRENCY FUTURES & INDEX TRENDS TRACKER



**CURRENCY FUTURES** 

Expiry	Close	Change Points	% Change
27 Jan -21 USD-INR	74.02	-0.03	-0.04
27 Jan -21 EUR-INR	84.86	0.65	0.78
27 Jan -21 GBP-INR	101.67	0.73	0.72
27 Jan -21 JPY- INR	64.65	0.43	0.68

#### INDICES - SUPPORT-RESISTANCE-PIVOT LEVELS

Index	Close	<b>S2</b>	<b>S</b> 1	Pivot	R1	R2
NIFTY	18258	18123	18190	18231	18299	18340
SENSEX	61235	60779	61007	61178	61406	61577
NIFTY FUTURES	18290	18157	18223	18263	18330	18370
BANK NIFTY	38470	38180	38325	38521	38666	38863
CNX IT	38597	37809	38203	38545	38939	39281
CNX MIDCAP	31989	31525	31757	31893	32125	32262
CNX SMALLCAP	11826	11688	11757	11801	11870	11913
INDIA VIX	16.70	16.03	16.36	16.95	17.28	17.87

#### **INDEX TREND ANALYSIS**

Index	Daily	Weekly	Monthly
NIFTY	Buy	Buy	Buy
SENSEX	Buy	Buy	Buy
NIFTY FUTURES	Buy	Buy	Buy
BANK NIFTY	Buy	Buy	Neutral
CNX IT	Buy	Buy	Buy
CNX MIDCAP	Buy	Buy	Buy
CNX SMALLCAP	Buy	Buy	Buy
INDIA VIX	Neutral	Buy	Sell

#### **SECURITIES BAN IN F&O TRADES FOR 14-01-2022**

IBULHSGFIN, IDEA, SAIL



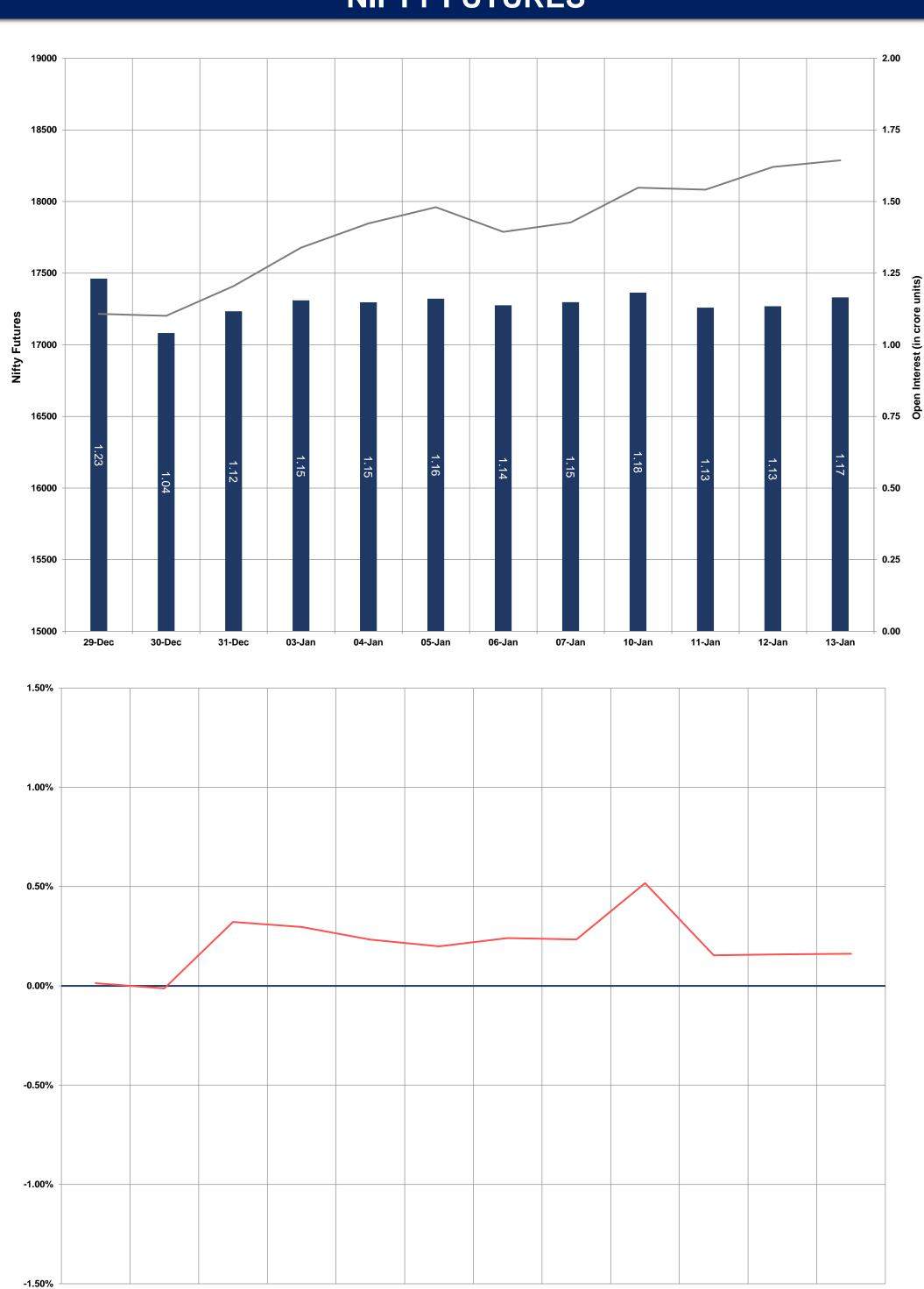
#### **NIFTY**



- Nifty Cash = 18,257.80 (+0.25)
- Resistance levels = **18,380** and **18,450**
- Support levels = 18,170 and 18,080



## **NIFTY FUTURES**



06-Jan

07-Jan

10-Jan

11-Jan

12-Jan

05-Jan

29-Dec

30-Dec

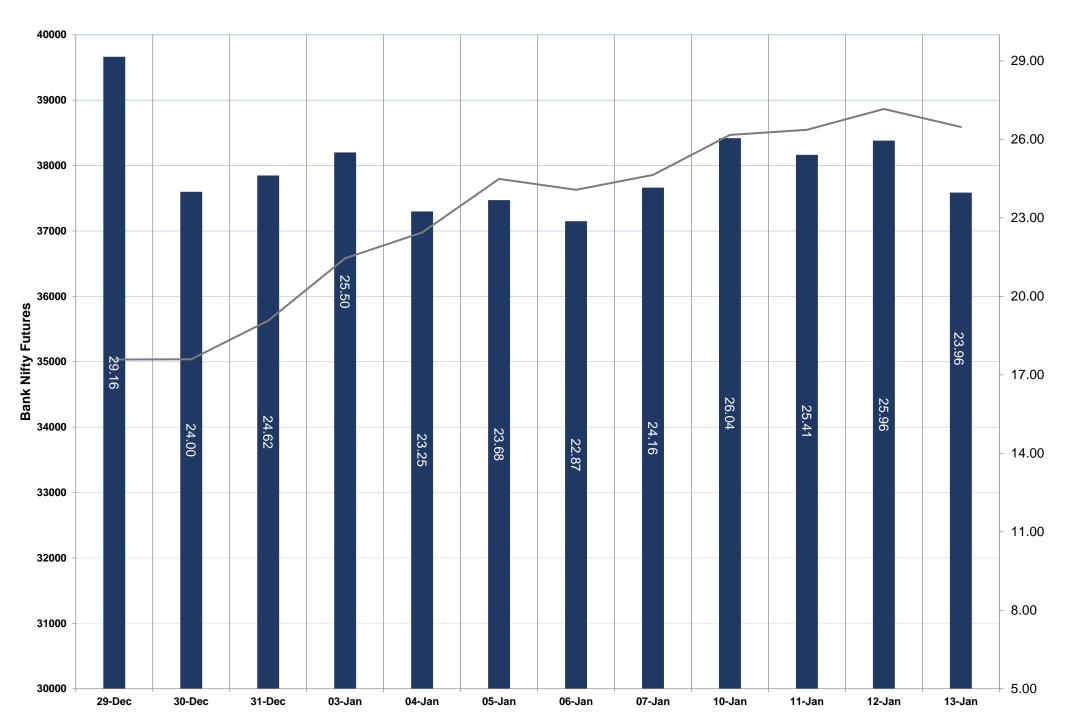
31-Dec

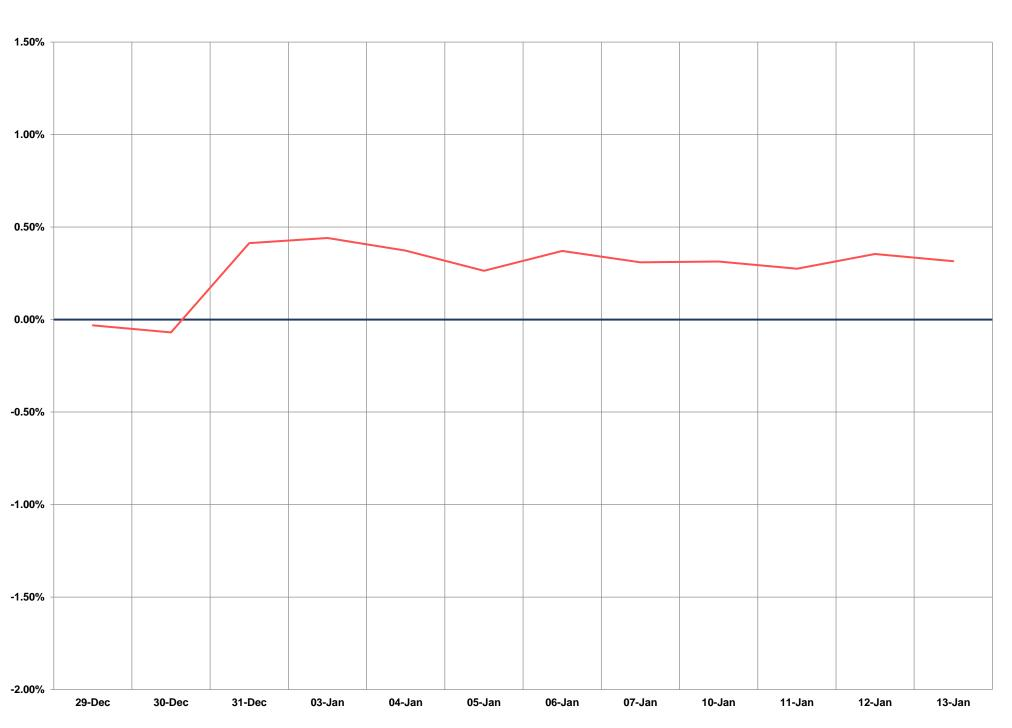
03-Jan

04-Jan



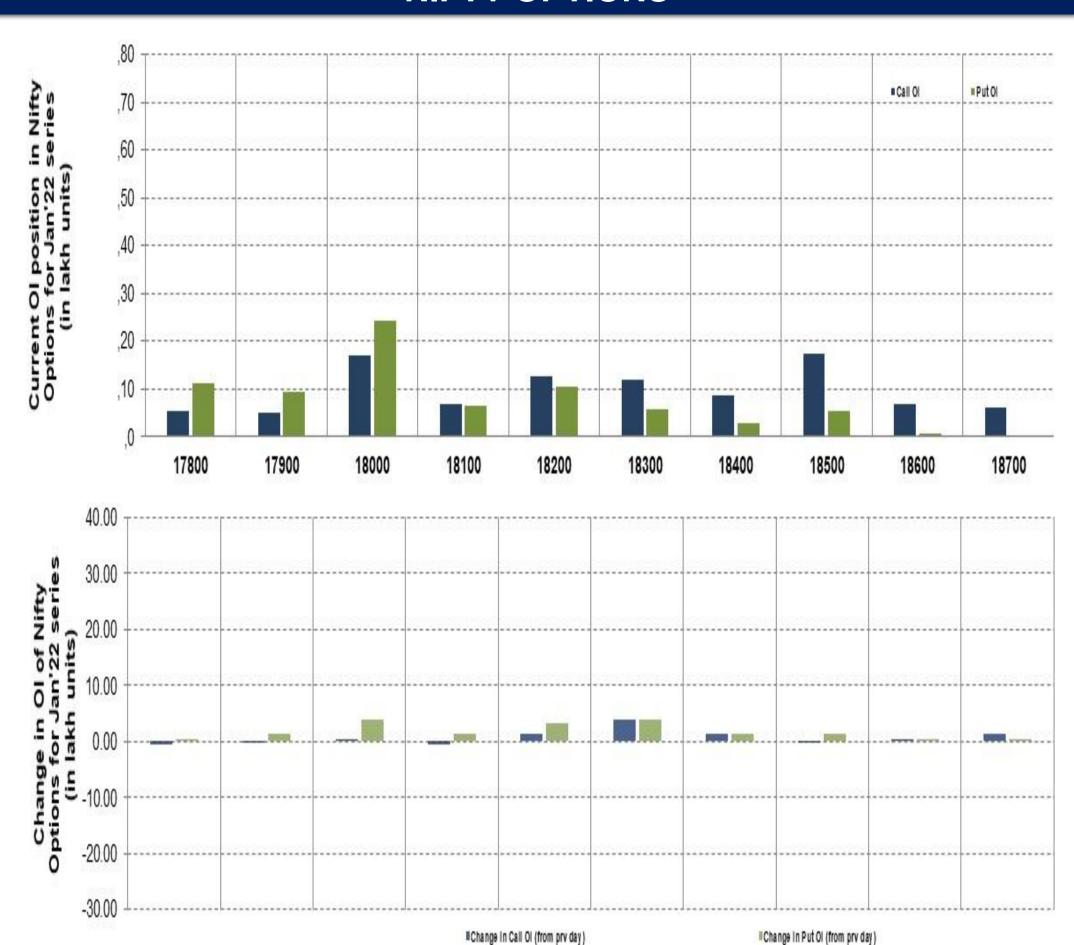
## **BANK NIFTY FUTURES**







#### **NIFTY OPTIONS**



- Most Active Nifty Call with an addition of 0.00 million in Open Interests is Strike Price of 18,500
- Most Active Nifty Put with an addition of 0.40 millions in Open Interests is Strike Price of 18,000
- Maximum Open Interest an outstanding was 1.73 millions for Calls at Strike Price of 18,500
- Maximum Open Interest an outstanding was 2.43 millions for Puts at Strike Price of 18,000

## **Disclaimer**



The Information provided by SMS or in newsletter or in any document has been prepared by Shah Investor's Home Ltd (SIHL). The Information provided by SMS or in newsletter does not constitute an offer or solicitation for the purchase or sale of any financial instrument or as an official confirmation of any transaction. The information contained herein is from publicly available data or other sources believed to be reliable, but we do not represent that it is accurate or complete and it should not be relied on as such. SIHL or any of its affiliates/ group companies shall not be in any way responsible for any loss or damage that may arise to any person from any error in the information contained in this report or SMS. This Information provided by SMS, reports or in newsletter is provided for assistance only and is not intended to be and must not alone be taken as the basis for an investment decision. The user assumes the entire risk of any use made of this information. Each recipient of this Information provided by SMS, report or in newsletter should make such investigation as it deems necessary to arrive at an independent evaluation of an investment in the securities of companies referred to in this information provided by SMS, report or in newsletter (including the merits and risks involved), and should consult his own advisors to determine the merits and risks of such investment. The investment discussed or views expressed may not be suitable for all investors. This information is strictly confidential and is being furnished to you solely for your information.

The information should not be reproduced or redistributed or passed on directly or indirectly in any form to any other person or published, copied, in whole or in part, for any purpose. The information provided by report or SMS is not directed or intended for distribution to, or use by, any person or entity who is a citizen or resident of or located in any locality, state, country or other jurisdiction, where such distribution, publication, availability or use would be contrary to law, regulation or which would subject SIHL and affiliates/ group companies to any registration or licensing requirements within such jurisdiction. The distribution of this Information provided by SMS or in newsletter in certain jurisdictions may be restricted by law, and persons in whose possession this Information provided by SMS or in newsletter comes, should inform themselves about and observe, any such restrictions. The information given or Information provided by SMS, report or in newsletter is as of the date of the issue date of report or the date on which SMS provided and there can be no assurance that future results or events will be consistent with this information. This information is subject to change without any prior notice. SIHL reserves the right to make modifications and alterations to this statement as may be required from time to time. However, SIHL is under no obligation to update or keep the information current.

Nevertheless, SIHL is committed to providing independent and transparent recommendation to its client and would be happy to provide any information in response to specific client queries. Neither SIHL nor any of its affiliates, group companies, directors, employees, agents or representatives shall be liable for any damages whether direct, indirect, special or consequential including lost revenue or lost profits that may arise from or in connection with the use of the information. Past performance is not necessarily a guide to future performance. The disclosures of interest statements incorporated in the Information provided by SMS, report or in newsletter are provided solely to enhance the transparency and should not be treated as endorsement of the views expressed in the report. The analyst for this report certifies that all of the views expressed in this report accurately reflect his or her personal views about the subject company or companies and its or their securities, and no part of his or her compensation was, is or will be, directly or indirectly related to specific recommendations or views expressed in this report.